工事従事者用フリーマウスシールド

FREE MOUTH SHIELD

for construction worker Vol.1

[Simple × Cool × Low cost]

Overlap allowance of clip

4 Mountain fold on both ends

What's THIS?

OFREE MOUTH SHIELD FOR CONSTRUCTION WORKER is the mouth shield for construction workers.

OFor heat stroke prevention and stress-free,this shield is deigned to be keep away from the face.

O Anyone can easily make this shield from a commercially available A4 size clear file folder.

What to prepare

Oa A4 size clear file folder Oscissors

O2 clips

2Cut along the guideline

②Cut along the guideline

3 Cut along the guideline

⑤ Fold strongly along the dotted line Put the protruding part into the notch

Warning:

This mouth shield may not fit on some helmet design. Be careful not to get injured at the edge of the clear file.

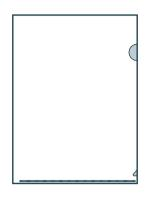
FREE MOUTH SHIELD

for construction worker



FREE MOUTH SHIELD FOR CONSTRUCTION WORKER is the mouth shield for construction workers. For heat stroke prevention and stress-free, this shield is deigned to be keep away from the face. Anyone can easily make this shield from a commercially available A4 size clear file folder.


What to prepare











A4 size clear file folder

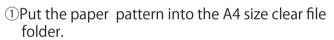
Printed paper pattern

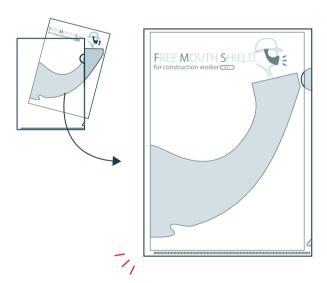
Scissors

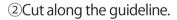
2 clips or fold-back clip

Construction helmet

How to make

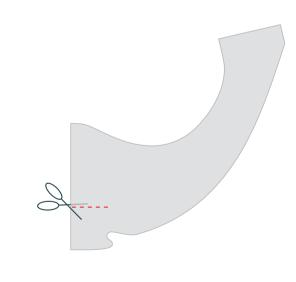




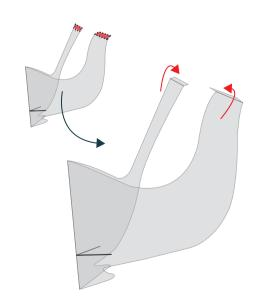




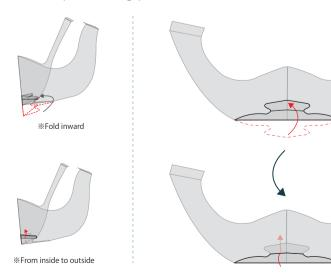
3Cut along the guideline.



4 Mountain fold on both ends.



⑤ Fold strongly along the dotted line. Put the protruding part into the notch.



6Clip the mask to the helmet.

